Continuum[™] **Systems**

Advanced MIG **Welding Systems**



Quick **Specs**

Heavy Industrial Manufacturing

Construction equipment Automotive components Recreational vehicles Farm machinery Office furniture Mining machinery Industrial fabrication

Processes

Advanced MIG processes: Accu-Pulse® pulsed MIG (GMAW-P) Versa-Pulse™ **RMD®** MIG (GMAW) High-deposition MIG (GMAW) Flux-cored (FCAW) Air carbon arc (CAC-A)

350: Rated for 1/4-inch carbons 500: Rated for 3/8-inch carbons Input Power Auto-Line™ 230-575 V 3-phase, 50/60 Hz

Rated Output

350: 350 A at 100% duty cycle 500: 500 A at 100% duty cycle

Output Range

350: 20-400 A, 10-44 V **500:** 20-600 A, 10-44 V

Take your welding to the next level

Advanced industrial welding solution improves productivity through weld quality, ease of use and system flexibility.

The Continuum system delivers exceptional arc performance with less spatter and higher-quality welds on both thin and thick metals. With user-friendly controls and system modularity, Continuum will make challenging jobs easier, and improve productivity - giving you a competitive advantage.

Insight

Integrated Welding Intelligence™ solutions deliver information to measure and improve your welding operation. See page 5 for more information.





New standard for productivity and weld quality

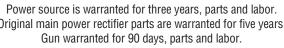


Reduce set-up time



Easy to add capabilities

Power source is warranted for three years, parts and labor. Original main power rectifier parts are warranted for five years.





Miller Electric Mfg. Co.

An ITW Welding Company 1635 West Spencer Street P.O. Box 1079 Appleton, WI 54912-1079 USA

Equipment Sales US and Canada

Phone: 866-931-9730 FAX: 800-637-2315

International Phone: 920-735-4554 International FAX: 920-735-4125

MillerWelds.com

shown (MIG 4/0 kit and motor cable not pictured). Filler metal sold separately.





Continuum™ System

Introducing the next generation of advanced industrial welding systems.

The excellent welding performance you expect from Miller's advanced welding systems is taken to the next level with Continuum, which delivers easier arc starts and more-stable arc performance — providing better results from weld operators of all skill levels.



Power source design

Smart and powerful digital design has the fast response needed to deliver the most stable welding performance for better welding results.

Developed as a platform to meet current and future needs with integrated expansion capabilities.

Welding information management systems, Insight Core™ (standard) and Insight Centerpoint™ (optional), improve your welding operations by increasing productivity, improving quality and managing costs.

Feeder design

Tru-Feed™ **technology** provides precise feeding operation for stable arc performance.

- Low-inertia motor provides faster response for the best arc starts with the least amount of spatter.
- Balanced-pressure drive-roll design and tensioners feed wire in its truest and straightest form for consistent feedability, resulting in better welding performance.

User interface makes the system easy to set up and adjust with minimal training.



Superior arc performance



Continuum™ System Features



Tru-Feed™ technology provides precise feeding operation for stable arc performance.

- Low-inertia motor provides faster response for the best arc starts with the least amount of spatter.
- Balanced-pressure drive-roll design and tensioners feed wire in its truest and straightest form for consistent feedability, resulting in better welding performance.

Spring-loaded Accu-Mate™ connection aligns gun perfectly in the drive-roll carrier — preventing the gun from being pulled loose and providing consistent wire feeding.



Quick-change dual-bearing drive rolls give you more consistent wire feeding.

Drive rolls and guides are common with other Miller industrial feeders (use existing, not new parts).

Inlet guide installation is toolless.



Toolless positive-locking rotatable drive assembly allows operator to rotate the drive, eliminating severe bends in the wire feed path. This extends gun-liner life and aids in feeding difficult wires.





Display and controls for program select, volts/arc length and wire feed speed

Memory buttons for quick program recall

LCD setup screen

- For easy selection of welding processes and functions
- · Industrial design, full color display

Arc control to fine tune the welding arc

Trigger hold, jog and purge buttons



Quality-engineered rear cable management protects your connections to keep you productive.

Wind Tunnel Technology[™].

Internal air flow that protects electrical components and PC boards from dirt, dust, debris — greatly improving reliability.

Fan-On-Demand™ operates only when needed reducing noise, power consumption, and the amount of airborne contaminants pulled through the machine.



Auto-Line™ power management technology allows for any input voltage hook-up (230–575 V) with no manual linking, providing convenience in any job setting. Eliminates weld defects caused by dirty or unreliable power.



Continuum™ System Advantages

Intuitive user interface makes Continuum easier to use



Reduce set-up time

Simple to set up and adjust with minimal training.

LCD display shows complete words, graphics and numeric values.

Memory buttons allow weld operators to quickly and easily change programs.

Remote connection to easily view and adjust machine parameters from virtually anywhere in the world using any Web-enabled device.

Easily update firmware, configure machine settings, view diagnostics and more.

USB functionality allows custom settings to be saved on a USB flash drive for duplicating settings for a specific operator, job, or to manage fleet configurations. The USB port is also used to update software.

Ability to set locks and limits for improved quality control using webpages.



Easy system interface and configuration via the Continuum webpage interface





• To use the webpage interface connect to the Continuum power source one of three ways:



Connect to factory network via Wi-Fi



Connect to factory network via Ethernet cable



Direct connect to PC via Ethernet cable (see page 9 for recommended Ethernet cable)

- · Select language preference
- · Check system status and vital information
- . Configure machine settings
 - Locks and limits
 - Enable programs
 - Enable processes
- Set up programs
- · View productivity information and various logs
 - Resettable/lifetime arc hours
 - Error logs
 - Heat input
 - And more
- Great for validating proper system setup as well as troubleshooting issues



Continuum™ System Advantages

Continuum grows with your business needs



Easy to add capabilities

Adaptable to a variety of weld cell configurations and requirements.

Control interface can be located on the bench feeder or on the remote operator interface (ROI) (see page 11 for configurations).

Welding Intelligence: Improve your welding operations by increasing productivity, improving quality and managing costs.

Easily add processes and programs via the USB interface.

Wire feeder is easily configurable for standard spool sizes, 60-pound spools or bulk-feeding systems.

Auxiliary power outlets (factory option) for convenient operation of 120-volt electrical devices.

Insight Welding Intelligence



Insight Core[™] (Standard)

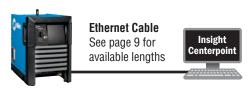
Simplified, internet-based solution — reports operator productivity and verifies weld parameters.

Insight Centerpoint[™] (Optional)

Advanced, real-time operator feedback solution — prevents missed welds, enforces proper weld sequences and ensures consistent weld quality.

Learn more at MillerWelds.com/insight

Insight Centerpoint Ordering Information



Insight Centerpoint consists of two required components — a capability pack and a Centerpoint license.

Capability Pack (power source)

301297 Standard capability

301322 Standard and advanced capability

301257 Advanced capability (requires standard capability) A capability pack is required to activate Centerpoint in the welding power source. One capability pack is required per Continuum System.

Centerpoint License (PC)

301255 Version 9.0 single license (one per PC) **301256** Version 9.0 site Icense (for one physical facility) One license is required for each computer running Centerpoint.



Insight LTD Gun Q4015JS3EML

Gun provides built-in controls for Insight Centerpoint.

Insight LTD Remote 301383

Wired remote that can be added to any MIG gun. Provides controls for Insight Centerpoint



Continuum™ System Processes

Take the performance of each process to the highest level

Accu-Pulse®

- · The most popular process for majority of industrial welding applications
- Most adaptive arc on 16 gauge (1.6 mm) and thicker
- · Designed for all weld positions

Versa-Pulse™

- Fast, low-heat, low-spatter process for materials 1/4 inch (6.35 mm) and thinner
- · Great for gap filling
- Shortest arc length/lowest pulse voltage for lower heat and lower spatter at higher speeds

RMD®

- · Lowest heat process, best for gap handling
- · Limited travel speed

MIG (short circuit)

- · Lower spatter than traditional MIG welders
- · Better arc performance with silicon bronze and coated materials

High-deposition MIG

- · Higher deposition rates than standard spray transfer on thicker materials
- Designed for welding applications in which spray transfer is preferred



Best For	Standard Spray	High-Deposition MIG	Accu-Pulse	Versa-Pulse	Short Circuit	RMD
Deposition	A	A	A	В	D	D
Gap Filing	D	D	В	В	A	A
Low Heat Input	D	С	В	A	A	A
Out-of-Position Welds			A	В	В	В
Low Spatter	A	A	A	В	С	В
Thick Metals	A	A	A	С	D	D
Thin Metals			В	A	A	A
Increased Travel Speed	A	Α	A	A	В	С
	НОТ					COLD

Ratings A, B, C, and D are relative values. An "A" rating indicates a best fit between your performance needs and process. A "blank" rating indicates that the process is not recommended for that application.



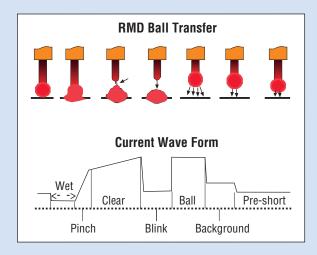
Multi-MIG® Process Capability Through Software-Based Programs

Accu-Pulse®

Accu-Pulse (GV peak/background) Voltage Taught peak voltage Taught background voltage Fixed current beginning points Current CV peak CV background CV peak CV background

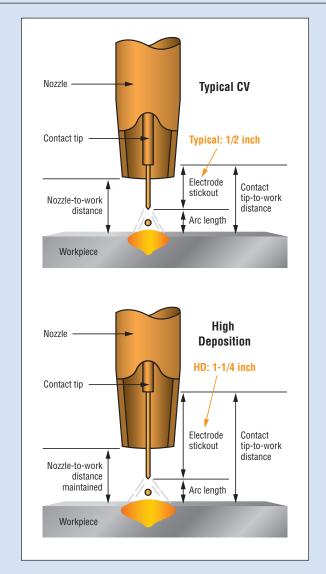
The Accu-Pulse process allows for precise control of the pulse arc. Accu-Pulse provides optimum molten puddle control and has power to increase wire feed speeds and deposition 20 to 25 percent in many applications. In most cases, slightly different ratios of gas mixtures will perform well using a similar program and adjusting arc length or the appropriate arc control for the selected process. Contact Miller for more information on less common materials and gas combinations.

RMD® (regulated metal deposition)



The RMD process is a precisely controlled short-circuit transfer. It is a method of detecting when the short is going to clear and then rapidly reacting to this data changing the current (amperage) levels. Features proactive dynamic puddle control.

High-deposition MIG



High-deposition MIG is a constant voltage (CV), gas metal arc welding (GMAW) process. The unique process utilizes a slightly longer wire stick-out creating a preheat condition of the wire with lower average voltage. Wire feed speed rates are increased to achieve the same current levels allowing for increased deposition and faster travel speeds — all with reduced heat input. Thicker plate material applications will benefit from the process by providing greater operator appeal, improved stability, quality penetration and cleaner surface profiles.



Continuum™ Power Source Specifications (Subject to change without notice.)







Model	Amp/Volt Ranges	Rated Output	Amps Input at Ra 230 V 380 V 40	 *	Max. Open- Circuit Voltage	Dimensions	Net Weight
Continuum 350	20-400 A 10-44 V	350 A at 31.5 VDC, 100% duty cycle	36.7 21.8 20 0-1* 0-1* 0-	 14.4 13.8 0.8* 0.17*	75 VDC	H: 27.19 in. (691 mm) (including lift eye)	127 lb. (57.6 kg)
Continuum 500	20-600 A 10-44 V	500 A at 39 VDC, 100% duty cycle	57.6 34.7 33 0-1* 0-1* 0-	 23.1 21.9 0.8* 0.17*	75 VDC	W: 17.5 in. (444 mm) D: 28.13 in. (714 mm)	148 lb. (67.1 kg)

^{*}While idling.



Certified by Canadian Standards Association to both the Canadian and U.S. Standards.

Continuum™ **Feeder Specifications** (Subject to change without notice.)

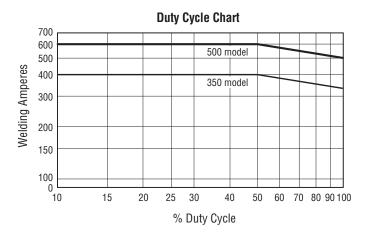




Input Power	Welding Power Source	Input Welding Circuit Rating	Wire Feed Speed	Wire Diameter Capacity	Maximum Spool Size Capacity	Dimensions	Net Weight
50 VDC	Continuum 350 or 500	500 A at 100% duty cycle	Standard 50–1,000 ipm (1.27–25.4 m/min.)	.035-5/64 in. (0.9-2.0 mm)	18 in. (457 mm) 60 lb. (27 kg)	H: 13.81 in. (351 mm) Single W: 16.31 in. (414 mm) Dual W: 17 in. (432 mm) D: 29.69 in. (754 mm)	Single 43 lb. (19.5 kg) Dual 61.5 lb. (27.9 kg)

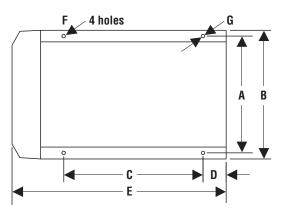
Certified by Canadian Standards Association to both the Canadian and U.S. Standards.

Performance Data



Mounting Specifications

Bottom View



- A. 16.093 in. (409 mm)
- **B.** 17.5 in. (444 mm)
- C. 17.375 in. (441 mm)
- **D.** 2.281 in. (58 mm)
- E. 26.172 in. (665 mm)
- F. .468 in. (12 mm) dia.
- **G.** .468 in. x 1 in. (12 x 25 mm)

Height: 27.187 in. (691 mm) Width: 17.5 in. (444 mm) **Depth:** 28.125 in. (714 mm)



Genuine Miller® Accessories



Continuum™ Running Gear/Cylinder Rack 301264

Small footprint and easily maneuverable, with cylinder rack low enough that you do not have to lift bottles.



Industrial MIG 4/0 Kit

300390 For single-wire feeders **300957** For dual-wire feeders

Consists of flowmeter regulator with 10-foot (3 m) gas hose, 10-foot (3 m) 4/0 feeder weld cable with lugs, and 15-foot (4.6 m) work cable with 600-amp C-clamp. Dual kit comes with two flowmeter regulators and gas hoses.



Continuum Cable Hanger 301213

Used to hang welding cables or MIG guns when not welding.



Hanging Bail 058435

Used for suspending feeder over work area.

Continuum Control/Motor Cables

263368003 3 ft. (0.9 m)

263368015 15 ft. (4.6 m)

263368020 20 ft. (6.1 m)

263368025 25 ft. (7.6 m)

263368050 50 ft. (15.2 m)

263368080 80 ft. (24.4 m)

Connects power source to feeder or remote operator interface. Also connects remote operator interface to remote motor drive.



Ethernet Cables 300734 9.8 ft. (3 m) 300735 16.4 ft. (5 m) 300736 32.8 ft. (10 m) Ethernet cables with M12/RJ45 connectors. Connects power source to

Ethernet port of PC or network. For use with webpages and Insight Centerpoint™.



Continuum Swingarc™ Boom-Mounted Wire Feeders

951634 8 ft. (2.4 m) single-wire

951635 12 ft. (3.7 m) single-wire

951725 12 ft. (3.7 m) dual-wire

951636 16 ft. (4.9 m) single-wire

Coolant Systems



Continuum Cooler 301214

For use with water-cooled torches rated up to 500 amps. Integrated coolant flow switch ensures coolant is flowing in the system. The Continuum cooler mounts to the bottom of the Continuum power source. Power is supplied via an internal connection with the power source.

Low-Conductivity Coolant 043810

Sold in cases of four one-gallon recyclable plastic bottles. Miller coolants contain a base of ethylene glycol and deionized water to protect against freezing to -37 degrees Fahrenheit (-38°C) or boiling to 227 degrees Fahrenheit (108°C). Also contains a compound that resists algae growth.



Bernard[™] Best of the Best (BTB) MIG Gun



of all Bernard options. This 400-amp, air-cooled MIG gun is recommended for heavy manufacturing environments.

- The liner feeds from the front of the MIG gun no need to remove the gun from the feeder or to cut and waste wire
- The AutoLength power pin contains a spring-loaded module that applies constant pressure on the liner, keeping it seated properly in the retaining head
- Allows for up to one-inch (2.54 cm) forgiveness if the liner is too short or moves during welding
- Reduces burnbacks and improves wire feedability by aligning wire from liner with contact tip

Continuum Swingarc ™


8-. 12- or 16-foot booms to accommodate a wide variety of semiautomatic applications, including large weldments and hard to reach areas.

Note: Dual-wire model only available with a 12-foot boom.

360-degree rotation and 60-degree lift angle maximizes your work area (16-, 24- or 32-foot diameter work area).

Unique counterbalanced boom makes it easy to raise and lower boom and automatically holds its position.

In-boom cable routing organizes hoses and cables, preventing damage and maintaining an orderly work cell.



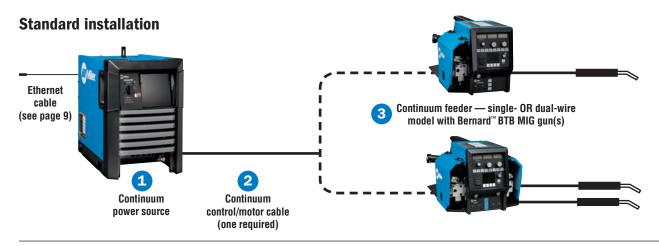
Specifications and Usage (Subject to change without notice.)

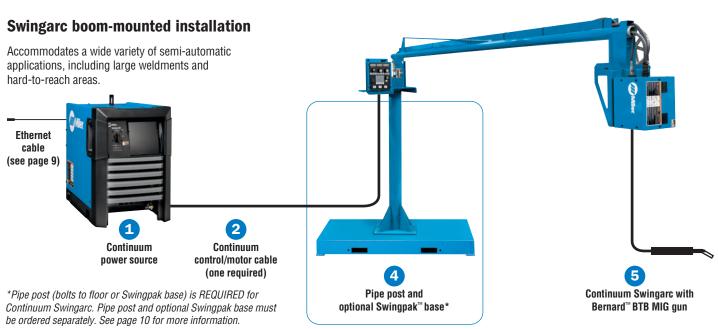
Usage	Model	Stock No.	Dimensions	Net Weight
For 8-, 12- or	4 ft. pipe post	149838	H: 4 ft. (1.2 m)	110 lb. (49.9 kg)
16-ft. Swingarc	6 ft. pipe post	149839	H: 6 ft. (1.8 m)	130 lb. (59 kg)
	Swingpak base	183997	L: 65 in. (1.7 m), W: 50.875 in. (1.3 m)	285 lb. (129 kg)

Note: Swingarc includes 10-foot gas hose and 10-foot weld cable for the operator to hook up.

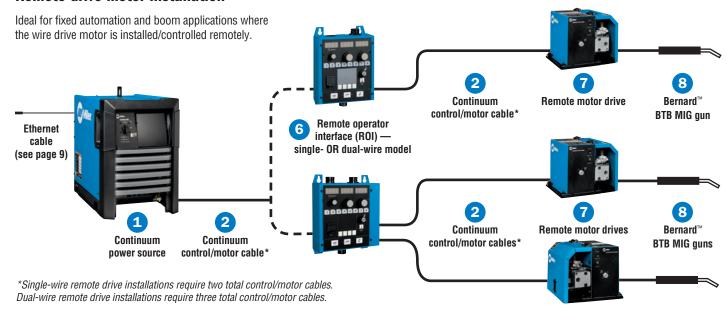


Typical Continuum[™] **Installations**





Remote drive motor installation



Ordering Information

Note: As the technological advances offered by Continuum extend beyond the capability of Axcess systems, the two systems are not compatible. Continuum systems are designed to allow future upgradability, to expand with your operation's needs.

Complete Continuum System Stock No.		Description	Qty.	Price
Continuum™ 350 MIGRunner™ 951671 Continuum™ 500 MIGRunner™ 951672		Consists of Continuum power source on running gear, Continuum single bench feeder, 3 ft. control/motor cable, Bernard™ BTB Gun, cable hanger, .035/.045 in. V-grooved drive rolls and single-wire feeder industrial MIG 4/0 kit (see page 9 for kit contents)		
Configure a Custom Continuum S	system (See corre	sponding item numbers in Typical Continuum Installations on page 11.)		
Power Sources				
1 Continuum™ 350	907636 907636001 907637	Power source only Power source with running gear/cylinder rack Power source with auxiliary power		
Continuum™ 500	907640 907640001 907641	Power source only Power source with running gear/cylinder rack Power source with auxiliary power		
Wire Feeders and Gun				
Continuum™ Bench-Style Wire Feeders	951631 951673	Single-wire model with Bernard™ BTB Gun 400 A and .035/.045 in. V-groove drive rolls Dual-wire model with two Bernard BTB Guns 400 A and .035/.045 in. V-groove drive rolls		
Continuum™ Swingarc™ Boom-Mounted Wire Feeders	951634 951635 951636 951725	8 ft. single-wire model with Bernard BTB Gun 400 A and .035/.045 in. V-groove drive rolls 12 ft. single-wire model with Bernard BTB Gun 400 A and .035/.045 in. V-groove drive rolls 16 ft. single-wire model with Bernard BTB Gun 400 A and .035/.045 in. V-groove drive rolls 12 ft. dual-wire model with two Bernard BTB Guns 400 A and .035/.045 in. V-groove drive rolls		
Remote Operator Interface	301227 301434	Control box for single-wire drive assembly Control box for dual-wire drive assembly		
Remote Motor Drive	301216 301215	Left-hand single-wire drive assembly Right-hand single-wire drive assembly		
8 Bernard™ BTB Gun	Q4015VS3EML	400 A, 15 ft. (4.6 m). TOUGH LOCK™ HD consumables and QUICK LOAD™ liner AutoLength™ system		
Cables				
Continuum Control/Motor Cables		See page 9 for available lengths		
Ethernet Cables		See page 9 for available lengths		
Swingarc Mounting Equipment				
Pipe Post		See page 10 for available lengths		
Swingpak™ Base	183997	Optional mounting platform for pipe post		
Welding Information Solutions				
Insight Centerpoint™	301297 301322 301257 301255 301256	Standard capability Standard and advanced capability Advanced capability (requires standard capability) Version 9.0 single license Version 9.0 site license		
Insight Reporter™	300709	Management reporting system client software		
nsight Reporter™ SQL Database	300710	Management reporting system database software (one required per server)		
nsight LTD Gun	Q4015JS3EML	Gun provides built-in controls for Insight Centerpoint™		
Insight LTD Remote	301383	Wired remote that can be added to any MIG gun. Provides controls for Insight Centerpoint		
Options and Accessories				
Running Gear/Cylinder Rack	301264	For Continuum power source		
Industrial MIG 4/0 Kit		Available for single and dual bench feeders. See page 9 for stock numbers and contents		
Continuum Cable Hanger	301213	Used to hang welding cables or MIG guns when not welding		
Hanging Bail	058435	Used for suspending feeder over work area		
Continuum Cooler	310214	Integrated 2-gallon capacity cooler for water-cooled MIG guns		
Caalant	042040	1 collap plactic hattle (must be ardered in quantities of 4)	1	

Date: Total Quoted Price:

1-gallon plastic bottle (must be ordered in quantities of 4)

Dual schedule switch that can be added to any MIG gun

043810

041793

Distributed by:

Coolant

DSS-9M

